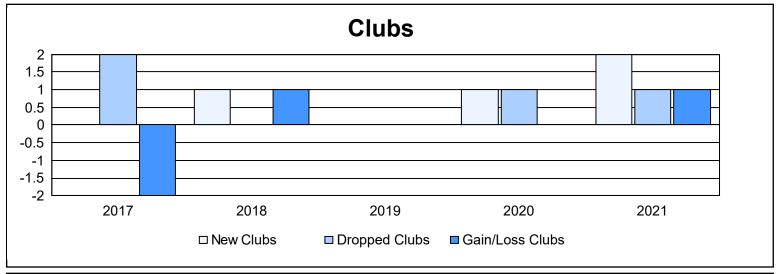
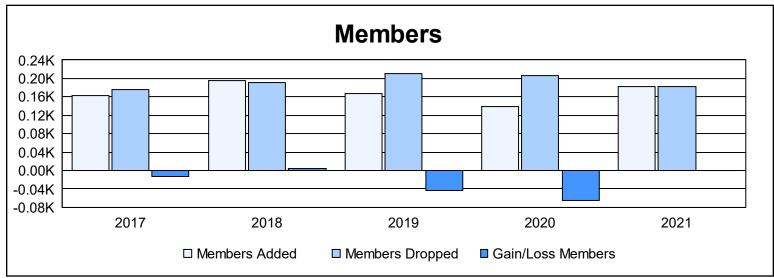
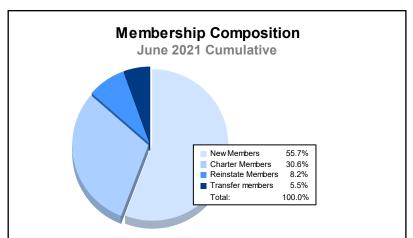
District 33 S

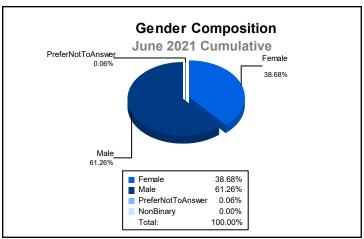
As of June 2021 Cumulative

Year	New Clubs	Dropped Clubs	Gain/ Loss Clubs	New Members	Charter Members	Reinstate Members	Transfer Members	Total Member Added	Total Members Dropped	Gain/ Loss Members
2016-2017	0	2	-2	137	1	13	12	163	176	-13
2017-2018	1	0	1	157	23	6	10	196	191	5
2018-2019	0	0	0	148	2	4	13	167	211	-44
2019-2020	1	1	0	103	27	2	8	140	206	-66
2020-2021	2	1	1	102	56	15	10	183	182	1
Average	1	1	0	129	22	8	11	170	193	-23









MBR0065 Page 2 of 2 8/17/2021 9:40:24AM